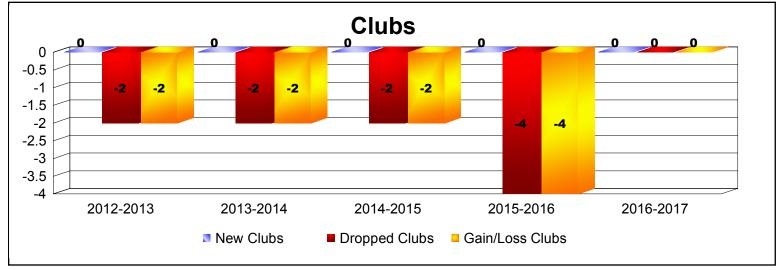
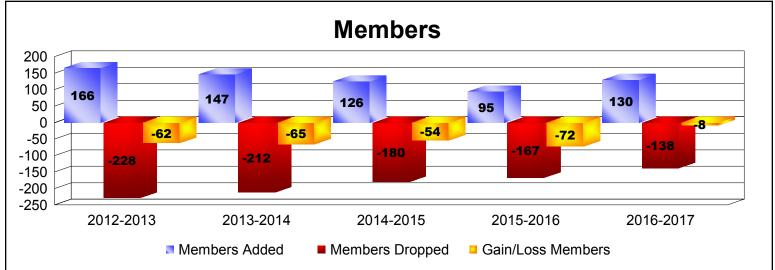
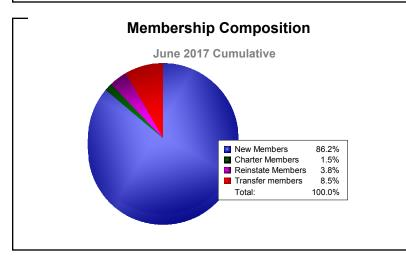
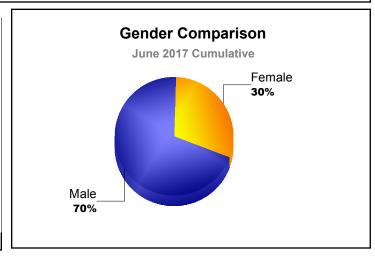
District 26 M6 As of June 2017 Cumulative

Year	New Clubs	Dropped Clubs	Gain/ Loss Clubs	New Members	Charter Members	Reinstate Members	Transfer Members	Total Member Added	Total Members Dropped	Gain/ Loss Members
2012-2013	0	-2	-2	136	0	18	12	166	-228	-62
2013-2014	0	-2	-2	123	1	16	7	147	-212	-65
2014-2015	0	-2	-2	115	0	4	7	126	-180	-54
2015-2016	0	-4	-4	85	1	7	2	95	-167	-72
2016-2017	0	0	0	112	2	5	11	130	-138	-8
Average	0	-2	-2	114	1	10	8	133	-185	-52









MBR0065 Page 1 of 1 7/21/2017 12:51:07PM